





Dear Students,

It's holiday time once again! Time for fun and learning!

<u>Here are few important points which will make your summer break a really fruitful one-</u>

- ✓ Books are your best friends, so make sure you read a lot of books and enhance your knowledge and vocabulary.
- Try to acquire a new skill, learn a new song, play an instrument, improve your handwriting or something of your interest to unravel the artist in you.
- ✓ Contribute to save our precious environment. Minimize the wastage of resources like electricity, water etc.
- ✓ Do tasks that you can easily accomplish like filling water bottles, folding clothes, watering the plants etc.
- Plan some e-visits and virtual field trips and explore some online resources like Creative Bug and Brain Fitness.

The holiday homework has been very carefully designed to help you recapitulate the concepts done in class and stay connected with your lessons.

Please note the below instructions-

- The worksheets must be done in a very neat and presentable manner in subject fair notebooks.
- So need to write the questions. Only answers are sufficient.
- Print out of holiday homework is not required.
- Revise the syllabus and concepts covered in class till now

Wishing you a happy and fun-filled vacation! Stay Home, Stay Safe!



ENGLISH

WORKSHEET -1

TOPIC - NOUN (COMMON AND PROPER NOUN)

A. Read the following passage and underline the nouns

Alaina was feeling tired after playing with her brother in the garden. She wanted to read her book now. It was full of colourful illustrations. She asked him to sit on the bench so that she can read the story aloud to him. Her brother wasn't very excited about the idea and asked her to go back home.

B. List out any five common noun and proper noun you see around yourself.

 1.____.
 2.____.

 4.
 .

 5.
 .

C. Find common and proper noun from the sentence and write them in the correct columns.

1. Taj Mahal is a magnificent building.

2. The white House on St. Church Road belongs to my aunt.

3. We saw white tigers and giraffes in the Bengaluru Zoo.

4. His father came to meet Ms. Sudha, the English teacher.

5. The Andamans are a group of islands in the Indian Ocean.

Common Nouns.

3._____

D. Write two proper noun from the given common noun.

1. monument-	 ,
2. dog -	 ,
3. teacher-	 ,



В.

WORKSHEET-2

TOPIC- UNSEEN PASSAGE, NOUN (NUMBER AND GENDER)

Read the story and answer the following questions. Α.

Riya has a new bicycle. It bright pink and shiny. It was a gift for her uncle. He hid it behind a bush to surprise her. When Ria looked behind the bush and saw the bicycle, she jumped with joy. She gave her uncle a big hug. She loves her new bicycle and she loves her uncle.

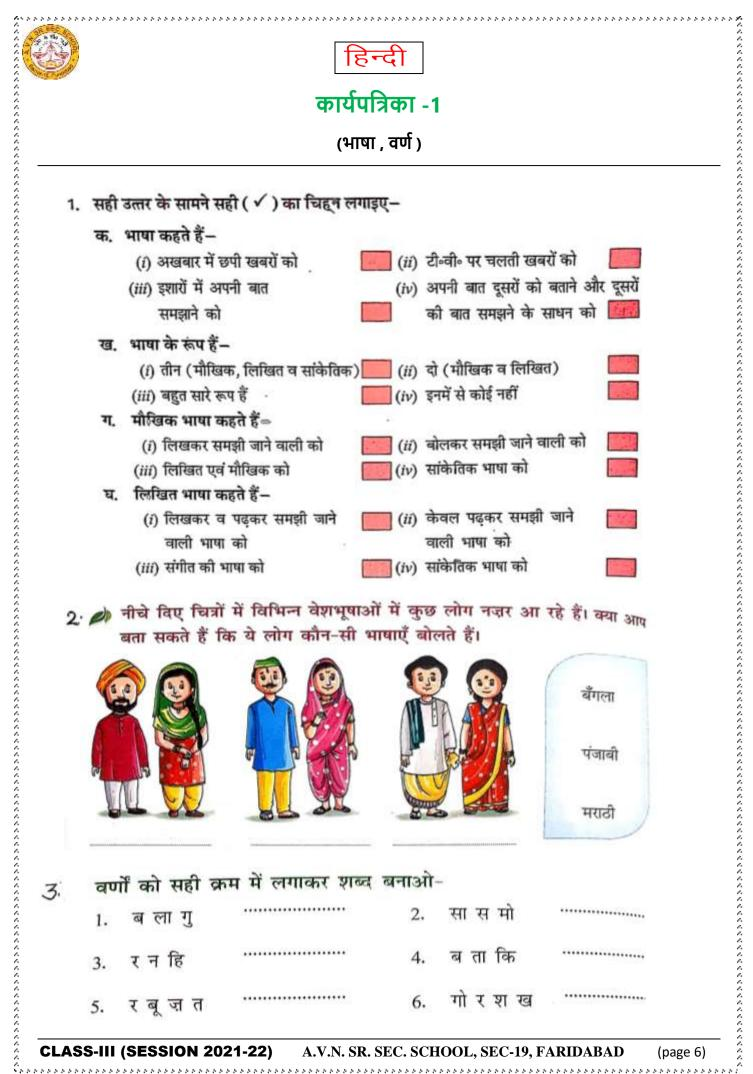
А.	Answer the followi	ng questions.	
1.	What is the colour	of the bicycle?	
	Black	Silver	Pink
2.	Who was it a gift fi	rom?	
	Father	Uncle	Mother
3.	Where was it hidde	en?	
4.	What did Ria do, w	when she saw the bicyc	cle?
5.	Make sentences fro	om the following word.	
	i). bicycle		
	ii). uncle		
Rew	rite each sentence,	changing the gende	r of nouns. Make the necessary
	nges.		
1.	The actress was we	earing a beautiful dres	SS.
2.	This boy is my nep	bhew.	
3.	The woman helped	her son.	
4.	My uncle lives in I	Delhi with his son.	



Spot the mistakes in the given sentences and rewrite them correctly. 1. All the buiscuites were eaten by the guests. 2. The childrens in my class are very naughty. 3. There are many heros acting in the film. 4. Tinku sails paper boates when it rains. 5. Monkies are mischievous animals.

WORKSHEET-3

* Collect pictures from newspapers which depict the services provided by Corona warriors during pandemic. Paste them in an A4 sheet in the form of a collage. At the backside, write down 5-6 lines about how you were inspired by them.





5 नीचे दी गई वर्ग-पहेली में भारत में बोली जाने वाली कुछ भाषाओं के नाम छिपे हैं, उन्हें ढूँढ़कर लिखिए-

1
2
3
4
5
6
7.
8

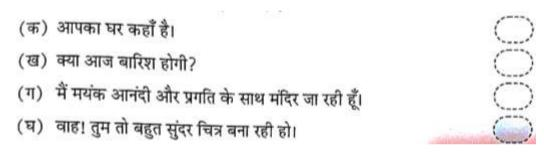
ত	पं	জা	बी	मी	त	नी
डि	र	दि	स	ना	मि	ল
या	ह	म	ल	या	ल	म
गु	অ	रा	त्ती	स	म	णি
का	लि	ਟੀ	ने	से	को	पु
जी	ब	न	क	ষ	मी	री
म	रा	ਹੀ	य	ते	ल	गू

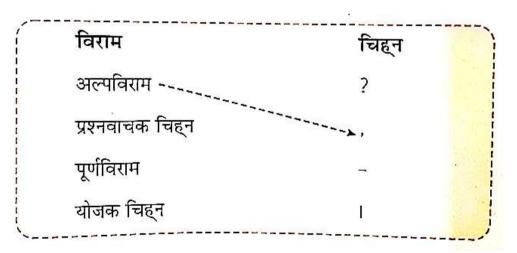



.....

	(क)	अपने किन्हीं चार मित्रों के नाम लि	गखए।	
			•••••	
	(ख)	किन्हीं चार देशों के नाम लिखिए।		
I	सही वि	वेराम - चिह्नन वाले वाक्यों के साम	ने (৵)तथा गलत विराग	म -चिह्रन वाले वा
	(×) के चिह्नन लगाइए-		
	(क)	आपका घर कहाँ है।		\bigcirc
	(폡)	क्या आज बारिश होगी?		$(\overline{)}$
		Ne contra c		
	(刊)	मैं मयंक आनंदी और प्रगति के साथ म	मंदिर जा रही हूँ।	()
	(घ)	मैं मयंक आनंदी और प्रगति के साथ म वाह! तुम तो बहुत सुंदर चित्र बना रही	हो।	\bigcirc
	(घ)		हो।	ान कीजिए :-
	(घ)	वाह! तुम तो बहुत सुंदर चित्र बना रही खींचकर निम्न्लिखित विरामों का उ	हो। उनके चिह्न्नों से सही मिल	ि ान कीजिए :-
	(घ)	वाह! तुम तो बहुत सुंदर चित्र बना रही खींचकर निम्न्लिखित विरामों का उ 	हो। उनके चिह्न्नों से सही मिल चिह्न	
	(घ)	वाह! तुम तो बहुत सुंदर चित्र बना रही खींचकर निम्न्लिखित विरामों का उ विराम अल्पविराम	हो। उनके चिह्न्नों से सही मिल चिह्न	ान कीजिए :-
	(घ)	वाह! तुम तो बहुत सुंदर चित्र बना रही खींचकर निम्न्लिखित विरामों का उ विराम अल्पविराम प्रश्नवाचक चिह्न	हो। उनके चिह्न्नों से सही मिल चिह्न	ान कीजिए :-
	(घ)	वाह! तुम तो बहुत सुंदर चित्र बना रही खींचकर निम्न्लिखित विरामों का द विराम अल्पविराम प्रश्नवाचक चिह्न पूर्णविराम	हो। उनके चिह्न्नों से सही मिल चिह्न	ान कीजिए :-
	(घ)	वाह! तुम तो बहुत सुंदर चित्र बना रही खींचकर निम्न्लिखित विरामों का द विराम अल्पविराम प्रश्नवाचक चिह्न पूर्णविराम	हो। उनके चिह्न्नों से सही मिल चिह्न	ान कीजिए :-
	(घ)	वाह! तुम तो बहुत सुंदर चित्र बना रही खींचकर निम्न्लिखित विरामों का द विराम अल्पविराम प्रश्नवाचक चिह्न पूर्णविराम	हो। उनके चिह्न्नों से सही मिल चिह्न	ान कीजिए :-
	(घ)	वाह! तुम तो बहुत सुंदर चित्र बना रही खींचकर निम्न्लिखित विरामों का द विराम अल्पविराम प्रश्नवाचक चिह्न पूर्णविराम	हो। उनके चिह्न्नों से सही मिल चिह्न	ान कीजिए :-

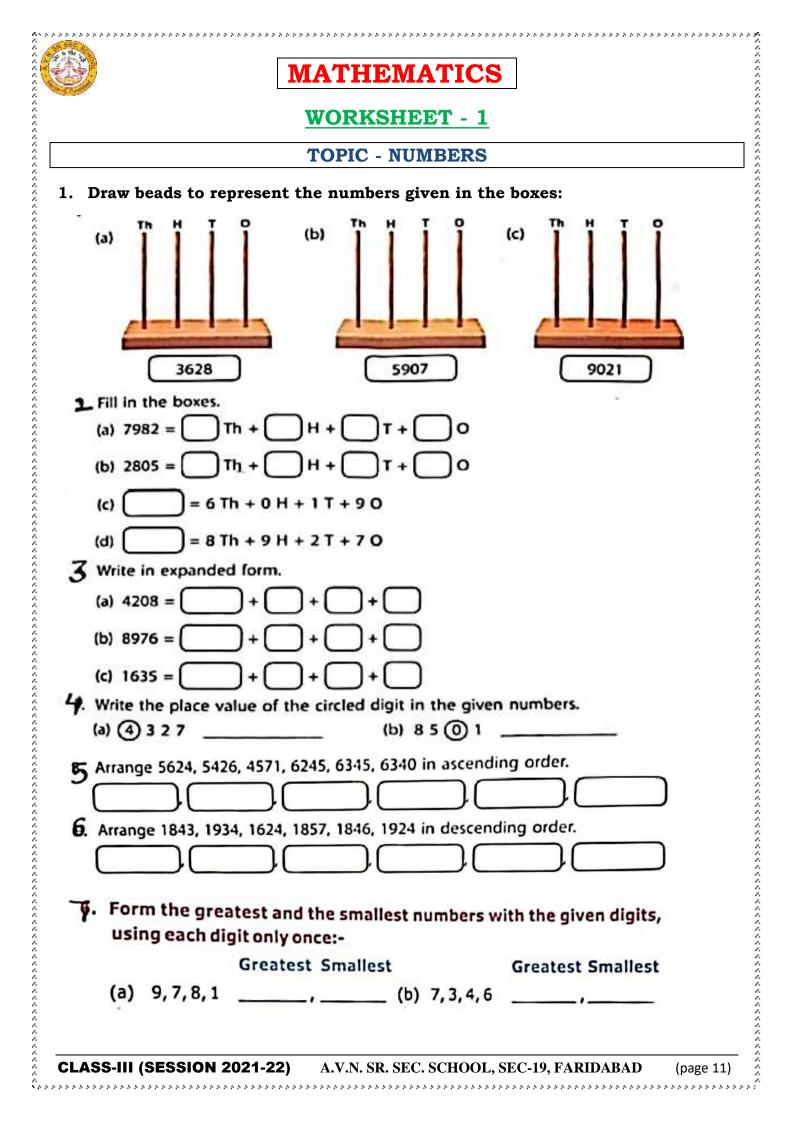
सही विराम - चिह्नन वाले वाक्यों के सामने (🛩)तथा गलत विराम -चिह्नन वाले वाक्यों के सामने 5.

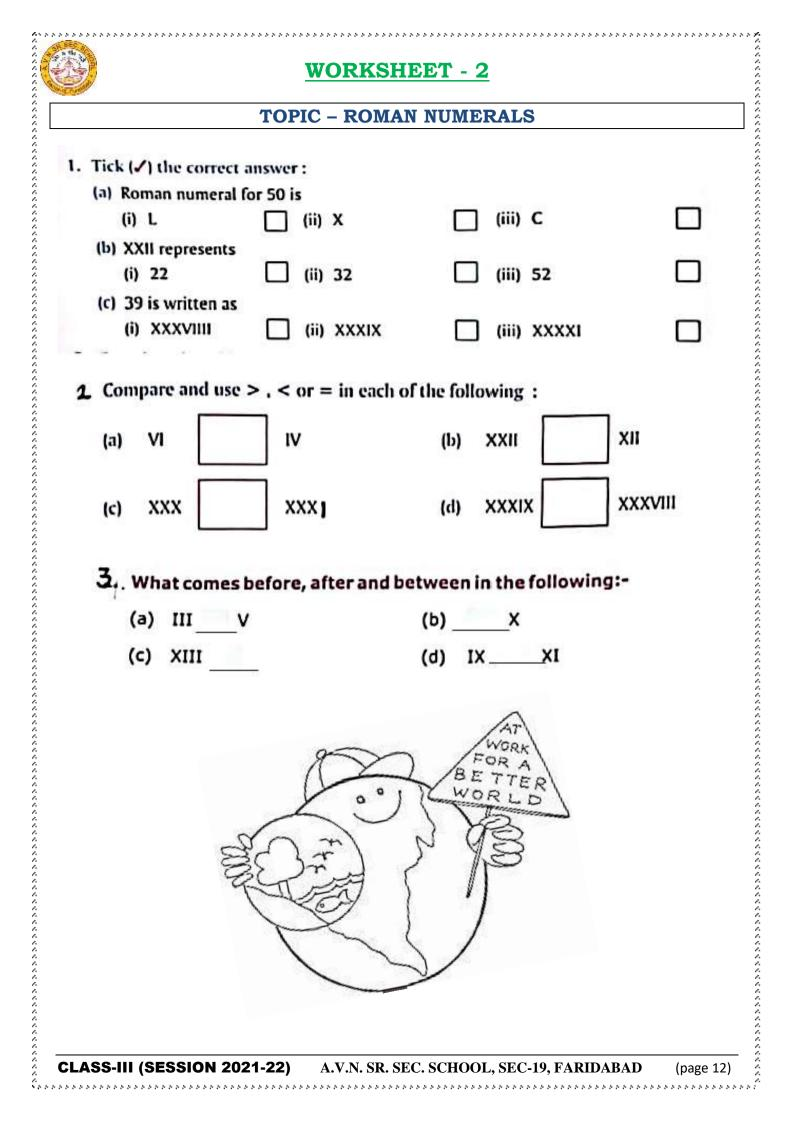


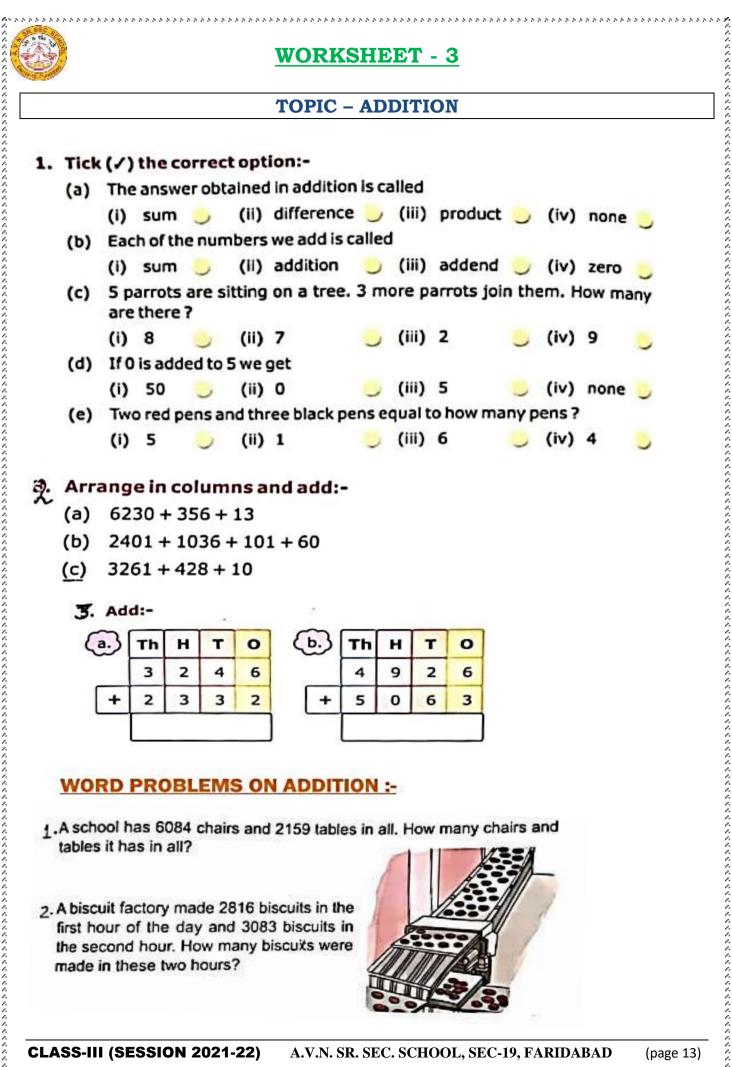












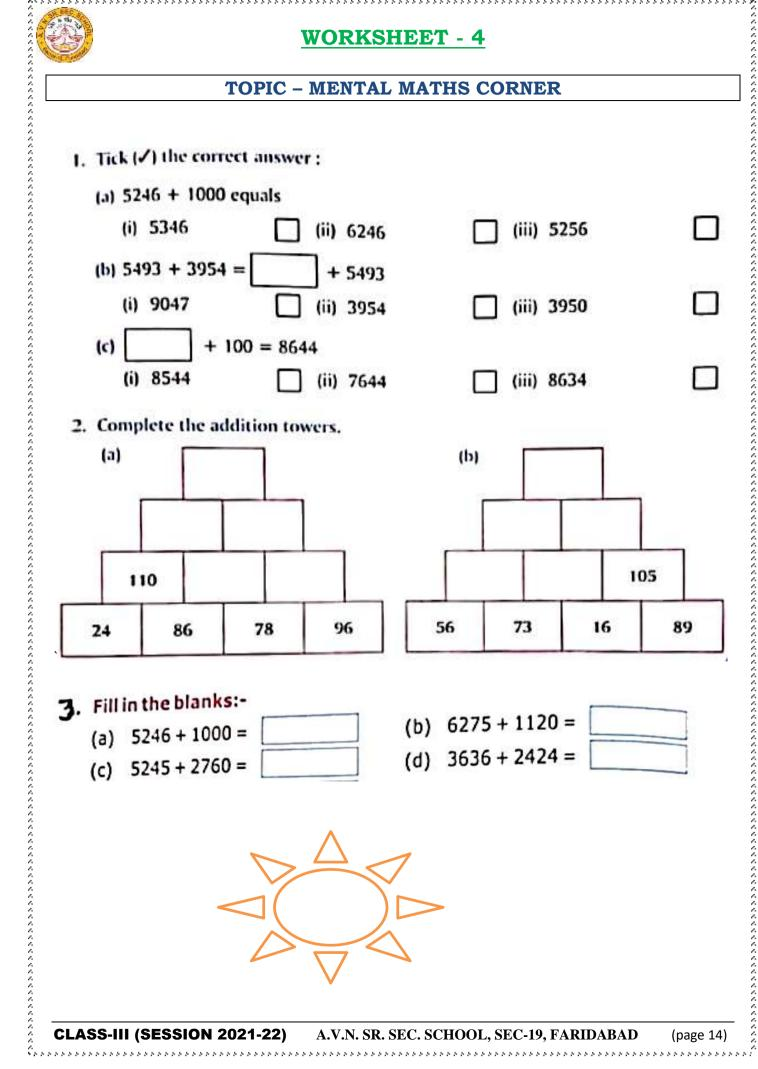
- tables it has in all?
- 2. A biscuit factory made 2816 biscuits in the first hour of the day and 3083 biscuits in the second hour. How many biscuits were made in these two hours?






WORKSHEET - 4

TOPIC – MENTAL MATHS CORNER







WORKSHEET - 1

TOPIC – OUR BODY PARTS

A. Fill in the blanks

- controls the functions of all organs of our body.
- There are _____ sense organs.
- Stomach helps in _____ of food.
- pumps blood to different parts of our body.

B. Circle the odd one out

- 1. Ear, Nose, Heart, Skin
- 2. Kidney, heart, brain, eyes
- 3. Eyes, nose, mouth, leg

C. Match the following

- 1. Feet Eyes 2. Think Stomach 3. Breath Skin 4. Gastric Juice Brain
- 5. Cartoon Nose


D. Define

- 1. Internal organ
- 2. Organ system

E. Question and answer

CLASS-III (SESSION 2021-22)

- 1. What are four kinds of taste buds present on our tongue?
- 2. Which organs of your body are used for respiration?
- 3. Draw a diagram of any 5 Internal organs.



WORKSHEET - 2

TOPIC – TAKING CARE OF OUR BODY, LIVING IN THE FAMILY

A. Fill in the blanks
1. We should wash our hands with
2. We should drink at least glasses of water everyday.
 The best time to do exercise is
4. Food gives us
B. Write appropriate word for each of the following
1. When I have a shower, I use, and
2. When I brush my teeth, I use,,,
 C. Write two things that you should do to care for each of the following parts of your body 1. Hair
i)
ii)
2. Skin
i)
ii)
D. Write any one bad habit that we should not follow in order to stay fit and healthy.
E. Write the type of family described in the stories.
Nuclear family Single-parent family Step-parent family
Extended family
 My name is John. I live with my father, Peter. We live together in a house near the park.
I have a
2. My friend Anna lives with her mother, father, sisters, grandfather an
her uncles in a yellow house.
Anna lives in an
CLASS-III (SESSION 2021-22) A.V.N. SR. SEC. SCHOOL, SEC-19, FARIDABAD



3. Dennis lives with his step-father, mother, and baby sister beside the red church.

Dennis has a

4. Jace lives with his mother and father. He's an only child.

Jace has a

F. Hots question

1. Ria loves to play in puddles during rain. Is it a good habit? What precautions should she take?

COMPUTER

WORKSHEET - 1

TOPIC – INTRODUCTION TO COMPUTER, WORKING WITH WINDOWS

MCQ's

- Data and instruction given by the user to a computer is called
 - a) output b) input c) storage
- 2. A printer is an _____ device.
 - a) input b) output c) processing
- are small pictures that appears on the desktop.
 - a) gadgets b) wallpaper c) icons
- is located on the left corner of the taskbar.
 - a) start button b) close button c) system tray

A. Fill in the blanks

- 5. _____ is located under the title bar.
- MS stands for _____
- The device of computer is called CPU.

B. True or false

- 8. A computer has two types of memory.
- A computer performs many functions.



C. Write full forms

- 10. ALU: _____
- 11. GUI: _____

D. Question and Answer

- 12. What is wallpaper?
- 13. Define processing device. Name the CPU parts.
- 14. What is output? Give 4 examples.
- 15. What is status bar?

WORKSHEET - 2

TOPIC – INTRODUCTION TO COMPUTER, WORKING WITH WINDOWS

- Change your desktop wallpaper into the picture of a person who inspires you the most or your role model.
- Save pictures of any 5 endangered animals in storage device. Like for eg. CD, DVD or Pendrive

GENERAL KNOWLEDGE

- Hey AVNites! let us educate ourselves about our country- The Incredible India. On an A4 sheet, write down the 29 states along with their capitals. You may create the same on MS Word as well.
- Choose any state and write down it's state language, dance, traditional dress and cuisine. Look for YouTube videos about the state and explore it's monuments, wildlife etc.

ART & CRAFT

- Create a beautiful art piece or product using waste material such as old newspapers, CD, buttons, straw etc.
- Draw your favourite cartoon character, sketch and colour it.

©⊙⊙ THE END **©⊙⊙**

CLASS-III (SESSION 2021-22) A.V.N. SR. SEC. SCHOOL, SEC-19, FARIDABAD (page 18)